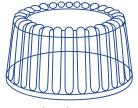


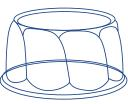


PET Clear Cake Containers

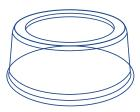
Enhance the beauty and elegance of your round cakes and sheet cakes with the clarity and distinction of Pactiv Evergreen PET cake containers.



Fluted Dome



RoseDome™/Swirl Dome



Smooth-Wall Dome

Outstanding Strength

These containers are strong, stackable, and provide a secure lid fit for display and transport.

Multiple Base and Dome Options

Chose the base (flat, ring base, bundt cake) and dome style (fluted/RoseDome™/Swirl, smooth-wall) for your specific application.

Exceptional Clarity

The PET material provides a clear view and superior merchandising to increase impulse sales. These containers are also freezer safe, allowing you to store and sell all in one container.





Round Cakes

Product number	Description	Base/dome	Material	Color	Case pack	Case cube (ft³)	Gross case weight (lbs.)	Tier/ height
7BCR6CH	7" Clear ring cake base for 6-inch cake	Base	PET	Clear	300	2.3	16.0	10/4
8C	8" Clear cake base for 6-inch cake	Base	PET	Clear	200	3.2	8.4	5/6
8B40C	8" Clear cake base w/ 4" fluted dome for 6-inch cake	Combo	PET	Clear	100	3.2	12.3	6/6
8B30RC	8" Clear cake base w/ 3" smooth-wall dome for 6-inch cake	Combo	PET	Clear	100	3.2	16.5	6/6
Y9CRR	9" Clear ring cake base for 7-inch cake	Base	PET	Clear	160	2.6	10.8	10/4
Y9BC	9" Clear cake base for 7-inch cake	Base	PET	Clear	160	2.6	11.8	10/4
9BCRRHDCH	9" Clear, heavy-duty, ring cake base for 7-inch cake	Base	PET	Clear	200	3.6	17.1	5/5
Y9BBCA	9" Clear bundt cake base w/ 2x3" bundt cone for 7-inch cake	Base	PET	Clear	160	2.8	11.9	10/4
Y9BCNC	9" Clear cake base w/ flat center for 7-inch cake	Base	PET	Clear	160	2.7	11.7	10/4
Y945PD	4.5" Smooth-wall dome for 7-inch cake	Dome	PET	Clear	100	2.4	17.3	10/4
9C325	9" Clear cake base w/ 3.25" fluted dome for 7-inch cake	Combo	PET	Clear	100	4.0	16.1	5/5
9C40S	9" Clear cake base w/ 4" swirl dome for 7-inch cake	Combo	PET	Clear	100	4.0	21.3	5/5
9B50C	9" Clear cake base 5" fluted dome for 7-inch cake	Combo	PET	Clear	100	4.6	17.7	4/5
Y10BC	10" Clear cake base for 8-inch cake	Base	PET	Clear	300	5.4	25.6	5/4
10BBCF26X32CH	10" Clear bundt cake base w/ 2.6x3" cone for 8-inch cake	Base	PET	Clear	220	4.5	19.3	5/5
10BCRSFCH	10" Clear ring cake base for 8-inch cake	Base	PET	Clear	200	3.8	15.5	6/4
10BRC	10" Clear cake base for 8-inch cake	Base	PET	Clear	200	3.8	17.3	6/4
1035SCH	3.5" Swirl dome for 8-inch cake	Dome	PET	Clear	200	5.7	29.0	4/5
Y1050PD	5" Smooth-wall dome for 8-inch cake	Dome	PET	Clear	100	2.9	22.7	8/5
1040STCH	4" Swirl dome for 8-inch cake	Dome	PET	Clear	200	5.7	25.1	4/5
10B35SC	10" Clear cake base w/ 3.5" swirl dome for 8-inch cake	Combo	PET	Clear	100	4.5	19.2	5/5
10B50PDC	10" Clear cake base w/ 5" smooth-wall dome for 8-inch cake	Combo	PET	Clear	100	5.7	30.0	4/5
1035RD160	10" Clear cake base w/ 3.3" smooth-wall dome for 8-inch cake	Combo	PET	Clear	160	5.7	28.2	4/5
CB1025BR525C	10" Clear cake base w/ 5.25" RoseDome™ for 8- or 9-inch cake	Combo	PET	Clear	100	6.2	24.8	4/4
CB1025BR350C	10" Clear cake base w/ 3.5" RoseDome for 8- or 9-inch cake	Combo	PET	Clear	100	6.2	23.2	4/4
10BCRR4X7LPCH	10" Clear ring cake base w/ 4x7" panel for 9-inch cake	Base	PET	Clear	300	5.4	29.4	5/4
Y11B50PDC	11" Clear cake base w/ 5" smooth-wall dome 9-inch cake	Combo	PET	Clear	50	3.5	19.0	6/4
11B35C	11" Clear cake base w/ 3.5" fluted dome for 9-inch cake	Combo	PET	Clear	50	3.1	12.6	4/8
CB13B575RYC	13" Clear cake base w/ 5.75" RoseDome	Combo	PET	Clear	45	4.9	20.9	6/3






Sheet Cakes

Product number	Description	Base/dome	Material	Color	Case pack	Case cube (ft³)	Gross case weight (lbs.)	Tier/height
PESBC	1/8 Sheet cake, clear base	Base	PET	Clear	200	3.9	21.5	6/5
YESB500RTABC	1/8 Sheet cake, clear base w/ 5" RoseDome	Combo	PET	Clear	50	2.4	12.9	8/6
PQSBC	1/4 Sheet cake, clear base	Base	PET	Clear	50	1.5	8.7	11/6
PQSBCCH	1/4 Sheet cake, clear base	Base	PET	Clear	50	1.5	8.7	6/5
YQSB500RTABC	1/4 Sheet cake, clear base w/ 5" RoseDome	Combo	PET	Clear	65	5.3	27.0	5/4
PHSBC	1/2 Sheet cake, clear base	Base	PET	Clear	60	3.9	23.1	6/5
YHSB500R1TABC	1/2 Sheet cake, clear base w/ 5" RoseDome	Combo	PET	Clear	30	4.8	26.4	6/4

What temperature range is recommended?



These guidelines are supplied to assist you in determining the proper use of Pactiv Evergreen products. They are based upon testing and published guidelines and are reliable in most applications. However, because every food supplier's recipes, ingredients, processes and supply chain is unique, these guidelines are not a substitute for product testing. Confirmation of product acceptability under your specific conditions of use must be done by you.

